
Skilled Services

Our highly skilled teams have extensive bespoke industry experience.

Once engaged, our teams provide:

- Visual renders of your preferred finishes
- Artisan textured features
- Interior design





























Tadelakt walls





List of Services

Service	Includes	Service	Includes
Interiors		Common area	
		Common area	
Walls		Roof membrane	4mm torch welded waterproof
Plastering (freehand)	Base coat plus 3mm finish, gypsum based plaster	Façade Silicato/graffiato	inc. 15cm upturn
Plastering	Base coat plus 3mm finish, gypsum based plaster/(Metal framing lazer lined)	Outer walls (appog) GR1000	Including primer
	Stucco venetiano	Basic cement based pointing/ plastering	
	Tadelakt (waterproof option)		
Dry walls (partitions)	One side	Basic cement based pointing/ plastering	Including fibre mesh junctions btw walls and slabs with steel beads in corner and application of primer and 2 coats of acrylic waterproof paint
Dry walls (partitions)	Double sided		
Paint	2 coats emulsion paint/ wipable paint/ 2 coats moisture resistant paint		
Flooring			
Tiling (standard flooring)	Torba, cement, sand, glue and grouting	Staircase	
Skirting		Plastering (pointing/rendering)	Including under level w/ jib
Tiling (flooring large rectified seamless joint)	Torba, cement, sand, glue and grouting		10mm base and 3mm finish
Micro cement		Internal staircase aluminium railings	
Infrared Underfloor heating	Insulation and thermo elastic screed	Internal glass railing	
Bathroom		Tiling (flooring)	Thread risers and Landings
Tiling (walls)		Skirting	7cm high
Tiling (walls - large profile)		Marble (flooring)	Thread risers and Landings
Cement board/moisture resistant dry wall	One sided/Double sided	Marble (flooring) Skirting	7cm high
Ceilings			
Plastering (ceiling/beams/ shafts/inlets)	Pointing/plastering	Skirting add ons	Slight chamfer
Suspended gypsum flat	Metal frame grid ready for paint		Half round chamfer
ceiling Gypsum vertical risers and	With galvanised metal framing inc. taping/		Flush chamfer
bulk heads	joint/sand	Doors/Panels	
Internal doors (1m x 2.1m)		External aluminium door	0.9m x 2.1m
Flush door	Inc. stainless ironmongery, 3 keys, handle	External timber door	1.1m x 2m (60 Min fire rated)
Solid wood frame with central MDF panelling	Inc. stainless ironmongery, 3 keys, handle	Louvred aluminium panels	1m x 2.1
Fully solid doors and/or glass panelling	Inc. stainless ironmongery, 3 keys, handle	Cabinet for utilities	2m high x 2.5 deep x 2m wide
Door stoppers		Garagos	
Apertures & Balcony		Garages	
Marble window sill	Including supply/transport/laying	Garage plaster (sand/cement)	Including primer
Aluminium railings	110cm high/12cm apart white/grey/black	Garage door	Galvanized steel 4 leaf
Glass railing		PVC manually operated up and over	2.5 x 1.8m
Main apt door 1m x 2.1m high single leaf timber	Including stainless ironmongery, 3 sets keys and handle		
	1	<u>.</u>	

^{*} Please note: for additional services a small management fee may be incurred

Contractors Only

Contractors Only can also offer you a customized interior for bespoke projects. Our commercial portfolio ranges from finishing blocks of residential homes, commercial offices and corporate villas.





